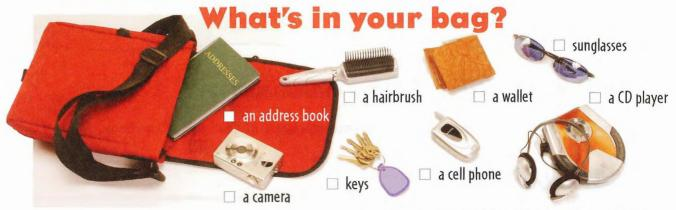
What's this?

SNAPSHOT

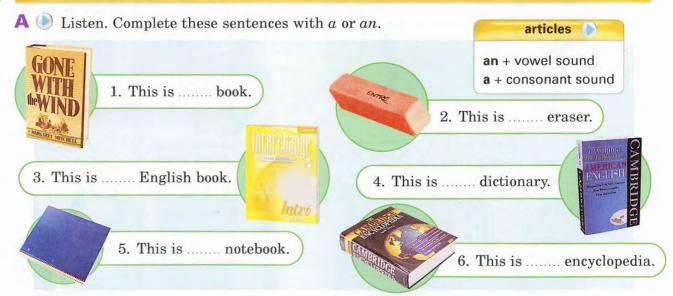
Listen and practice.



Source: Based on interviews with people between the ages of 16 and 30

Check (✓) the things in your bag. What other things are in your bag?

ARTICLES Classroom objects



B Pair work Find and spell these things in your classroom.

board	chair	dictionary	pen	wall
book bag clock		door	pencil	wastebasket
cassette player	desk	map	table	window

A: This is a board.

B: How do you spell board?

A: B-O-A-R-D.

CONVERSATION They're . . . interesting.

Listen and practice.

Wendy: Wow! What's this? Helen: It's a camera.

Wendy: Oh, cool! Thank you, Helen.

It's great!

Helen: You're welcome.
Rex: Now open this box!
Wendy: OK. Uh, what are these?

Rex: They're earrings.

Wendy: Oh. They're . . . interesting.

book bags

Thank you, Rex. They're

very nice.



watch

watches

PROPROPROPROPERTIES

book bag

PRONUNCIATION Plural -s endings

A Delisten and practice. Notice the pronunciation of the plural -s endings.

s=/z/ s=/s/ (e)s=/iz/ telephone telephones desk desks sentence sentences camera cameras map maps exercise exercises

wastebaskets

B Say the plural forms of these nouns. Then complete the chart.

wastebasket



C D Listen and check your answers.

This/these, it/they; plurals



This is a camera.



These are cameras.



What's this? It's an earring.





What are these? They're earrings.

Contractions

It's = It is

They're = They are

What's = What is

Complete these conversations. Then practice with a partner.



1. A: What are these ?
B: They're keys



2. A: What 's this ?
B: It's a CD player .



3. A: What? B:







6. A: What?
B:

6 WI

WHAT'S THIS CALLED?

A D Listen and practice.



- A: What's this called in English?
- B: I don't know.
- C: It's an umbrella.
- A: How do you spell that?
- C: U-M-B-R-E-L-L-A.




- A: What are these called in English?
- B: Hmm. I think they're called chopsticks.
- A: How do you spell that?
- B: C-H-O-P-S-T-I-C-K-S.

B *Group work* Choose four things. Put them on a desk. Then ask about the name and spelling of each thing.

CONVERSATION Oh, no!

Listen and practice.



GRAMMAR FOCUS

Yes/No and where questions with be

Is this your wallet? Yes, it is. / No, it's not.

Are these your keys?

Yes, they are. / No, they're not.

Where is your wallet? It's in my pocket.

Where are my keys?
They're on the table.

A Complete these conversations. Then practice with a partner.

1.	A:	!s this your umbrella? 3.	A:	Where your sunglasses?
	B:	No, not.	B:	on the table.
	A:	these your keys?	A:	No, not. They're my sunglasses!
	B:	Yes, are. Thanks!	B:	You're right. My sunglasses in my purse.
2.	A:	Where my glasses? 4.	A:	this my pen?
	B:	Are your glasses?	B:	No, not. It's my pen.
	A:	No, they're	A:	Sorry is my pen?
	B:	Wait! they in your pocket?	B:	on your desk.
	A:	Yes, are. Thanks!	A:	Oh, you're right! on my desk.

B Group work Put three of your things in a bag. Then choose three different things. Find the owner of each thing.

A: Is this your pen, Yuko?


A: Is this your pen, Sergio?

B: No, it's not.

C: Let me see. Yes, it is.

WORD POWER Prepositions; article the

A Disten and practice.



B Complete these sentences. Then listen and check your answers.



1. The books are in the book bag



2. The DVD player is



3. The map is



4. The chair is



5. The wallet is



6. The cell phone is

- C Pair work Ask and answer questions about the pictures in part B.
- A: Where are the books?
- B: They're in the book bag.

LISTENING Kate's things

- Listen. Where are Kate's things? Match the things with their locations.
- 1. earrings ...d...
- 2. watch
- 3. sunglasses
- 4. address book
- a. under the table
- b. on the chair
- c. in front of the television
 - d. in her purse




WHERE ARE JOE'S THINGS?

Pair work Now help Joe find his things. Ask and answer questions.

briefcase cell phone newspaper umbrella camera glasses notebook wallet

A: Where is his briefcase?

B: It's on the table.





INTERCHANGE 2 Find the differences

Compare two pictures of a room. Go to Interchange 2 at the back of the book.